# **DCF**

# Air intake systems Two-stage



# **EQUIPMENT**

# **DCF**

- High separation efficiency; removes heavy rain, fog and high loads of sea spray
- Anti-icing devices
- Wide face velocity ranges
- Marine grade materials
- Easy maintenance; only cleaning or exchange of filter/coalescers (no special tools required)
- High corrosion resistance
- Tailor made sizes and designs
- In house ISO9001 certified manufacturing

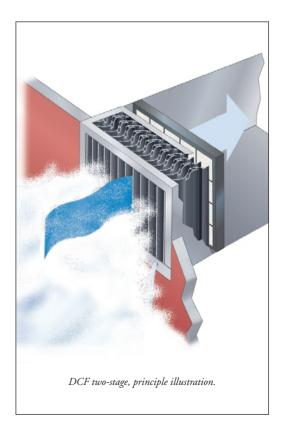
DCF is a series of advanced tailor made ready-to-install air intake systems for use in many application areas. They provide excellent protection against all types of droplets as well as particle filtration throughout a broad range of face velocities.

DCF series is comprised of a range of mist elimination profile designs and filter types to meet application requirements more precisely and to give optimum balance in between required efficiency, water loading capacity and pressure drop to ensure energy efficient operation. In particular extremely small but harmful droplets that cannot be totally removed by any single stage mist elimination system are eliminated by DCF systems. The efficiency is fully independent of wind direction and the occurrence of so-called secondary droplets.

DCF air intake systems are an excellent choice to keep marine- and offshorebased ventilation systems protected against all kinds of weather such as rain, fog, splash water and especially spray containing harmful sea-salt. They are also perfect for use in ventilation systems for buildings in coastal areas.

Corrosion and moisture are reduced throughout the entire ventilation system thanks to the high efficiency. DCF help to improve the climate for people, interi- or furnishing, cargo spaces as well as sensitive equipment.

The systems are fully configurable. Options include various marine grade materials, flange positions, drainage system, bird screens, coloured surfaces and many others.





# **Technology**

DCF air intake systems are two-stage separation systems. High performance vane type mist eliminators are used in the first stage. Various types of filter/coalescers are used in the second stage.

The first stage removes the majority of entrained liquid droplets. A high efficiency in the first stage protects the filter/coalescer in the second and thereby prolongs its lifetime. The second stage filters solid particles and eliminates mist particles that have passed through the first stage.

### **Performance**

DCF air intake systems are characterised by the following key performance criteria;

# 1. Liquid load

Liquid load is an air intake system's capacity to eliminate liquid from the air stream. It is stated in litre per square meter per hour. Depending on the application liquid loading can vary enormously, over an intake face from a few litres/m²/hour up to several hundred litres/m²/hour. The liquid load capacity is given for each individual DCF design.

### 2. Efficiency

The limit drop size defines the liquid separation efficiency. It is the smallest droplet that is completely removed. Fractional efficiency indicates the percentage removal of droplets smaller than the limit drop size from an air stream.

DCF removes droplets lager than 5µm completely and provides an excel-

lent fractional efficiency level for droplets down to  $1\mu m$ . Average particle filtration efficiency is given according to the EN779. Efficiency is given for each individual DCF design.

# 3. Pressure drop

Pressure drop is defined as the resistance to airflow measured in Pa. The lower the pressure drop, the lower the energy consumed. A typical pressure drop curves are shown in the diagrams in section DCF designs. The pressure drop is given for each individual DCF design.

#### **Tested**

Munters' air intake systems are tested under conditions of 100% relative humidity and charged with multiple liquid loads smilar to those experienced under operating conditions.

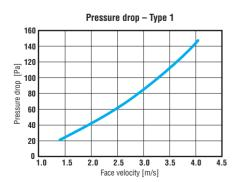
# **DCF** designs

All DCF air intake systems are designed to meet individual environmental and application requirements. Therefore, the information concerning design given below should only be seen as basic alternatives.

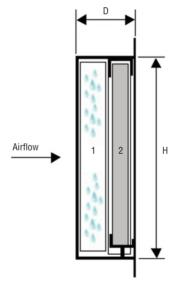
# Basic types

# Type 1 For low to medium air volumes and limited installation depth.

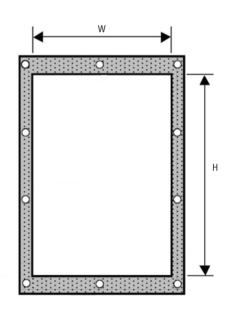
Vane type separator followed by extended surface panel filter/coalescers. Filter/coalescers are available in classes from G2 to F5 according to EN779.



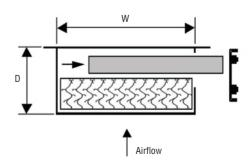
Typical pressure drop of a two-stage system type 1.



- 1. First stage mist eliminator
- 2. Second stage filter/coalescer

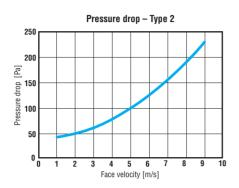


Side panel removable (example)

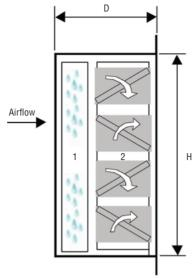


# Type 2 For low to high air volumes.

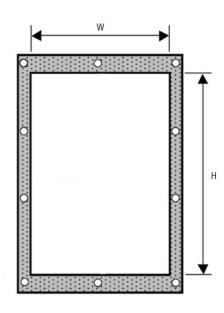
Vane type separator followed by zigzag panels as second stage. Filter/coalescers are available in classes from G2 to F5 according to EN779.



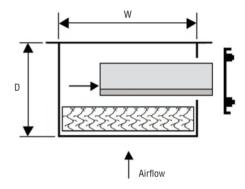
Typical pressure drop of a two-stage system type 2. Figures are valid for face velocity at operating point and for clean filters.



- First stage mist eliminator
   Second stage filter panels

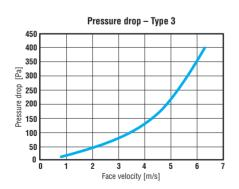


Side panel removable (example)

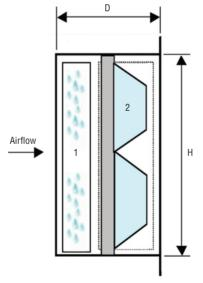


Type 3 For low to high air volumes.

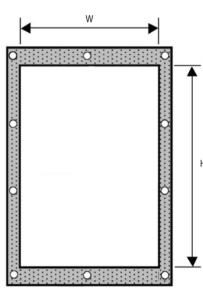
Vane type separator followed by a compact filter section. Filter/coalescers are available in classes from F6 to F9.



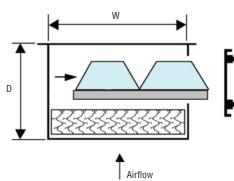
Typical pressure drop of a two-stage system type 3.



- 1. First stage mist eliminator
- 2. Second stage filter panels



Side panel removable (example)



#### Material

Standard material (other alternatives on request)

- Marine grade aluminium alloys (AlMg3, AlMgMn4.5 and AlMgSi0.5).
- Optional anodising of aluminium
- Marine grade stainless steel (AISI 316L, DIN 1.4404).
- Optional powder coating or painting in most RAL colours.
- Optional brushed or polished surface.

### Other standard options

Examples only

Different water drainage designs are available.

- Flanges according to Eurovent, DIN 24193, Norsok or other trade, national or international standards.
- Pre protection of the air intake system according to customer requirements (examples; wire mesh, horisontal jalousie-louver, hatch).
- Air intake performance according to ISO 15138 – 2000.
- Optional entry side (left, right, top, bottom) for maintenance access door for service of filter/coalescer.
- Differential pressure gauges (magnehelic type).
- Different certification options.
- Special naval shock-load resistant equipment.

#### DCF

DCF tailor made air intake systems are supplied for a wide range of applications. They are typically used for protection of HVAC/ventilation in the marine and offshore sectors. Also for the protection of ventilation systems and diesel engines for commercial applications.

### **Product nomenclature**

DCF – type - material – filter class – width – height.

DCF are developed and produced by Munters Euroform GmbH, Germany.



Munters Europe AB, HumiCool Division, Kung Hans Väg 8, P 0 Box 434, SE-191 24 Sollentuna, Sweden. Phone +46/(0)8/626 63 00, Fax +46/(0)8/754 56 66.

Munters Euroform GmbH, Süsterfeldstrasse 65, Postfach 101109, DE-52011 Aachen, Germany. Phone +49/(0)241/89 000, Fax +49/(0)241/89 00 199.

www.munters.com

Austria via sales organization in Germany, Munters Euroform GmbH, Phone +49/(0)241/89 000, Fax +49/(0)241/89 00 199, **Denmark** via sales organization in Sweden, Munters Europe AB, Phone +46/(0)8/626 63 00, Fax +46/(0)8/754 56 66, Finland Munters Oy, Phone +358/(0)9/83 86 0330, Fax +358/(0)9/83 86 0336, France Munters France S.A., Phone +33/(0)17/34 11 57 50, Fax +33/(0)17/34 11 57 51, Germany Munters Euroform GmbH, Phone +49/(0)241/89 000, Fax +49/(0)241/89 000 199, **Italy** Munters euroemme S.p.A., Phone +39/0183/52 11, Fax +39/0183/52 13 33, **Kingdom of Saudi Arabia and Middle East** Hawa Munters, c/o Hawa United Cooling Syst. Co. Ltd., Phone +966/(0)1/477 15 14, Fax +966/(0)1/476 09 36, **Norway** via sales organization in Sweden, Munters Europe AB, Phone +46/(0)8/526 50 00, Fax +46/(0)8/526 53 00, Fax +46/(0)8/526 63 00, Fax +46/(0)8/526 66, **Switzerland** via sales organization in Germany, Munters Euroform GmbH, Phone +49/(0)241/89 000, Fax +49/(0)241/89 00 199,

United Kingdom Munters Ltd, Phone +44/(0)1480/442 340, Fax +44/(0)1480/411 332, Export & Other countries Munters Europe AB Phone +46/(0)8/626 63 00, Fax +46/(0)8/754 56 66, Region Americas Munters Corporation, Phone +1/(0)978 241 1100, Fax +1/(0)978 241 1214, Region Asia Munters K.K., Phone +81/(0)3/5970 0021, Fax +81/(0)3/5970 3197